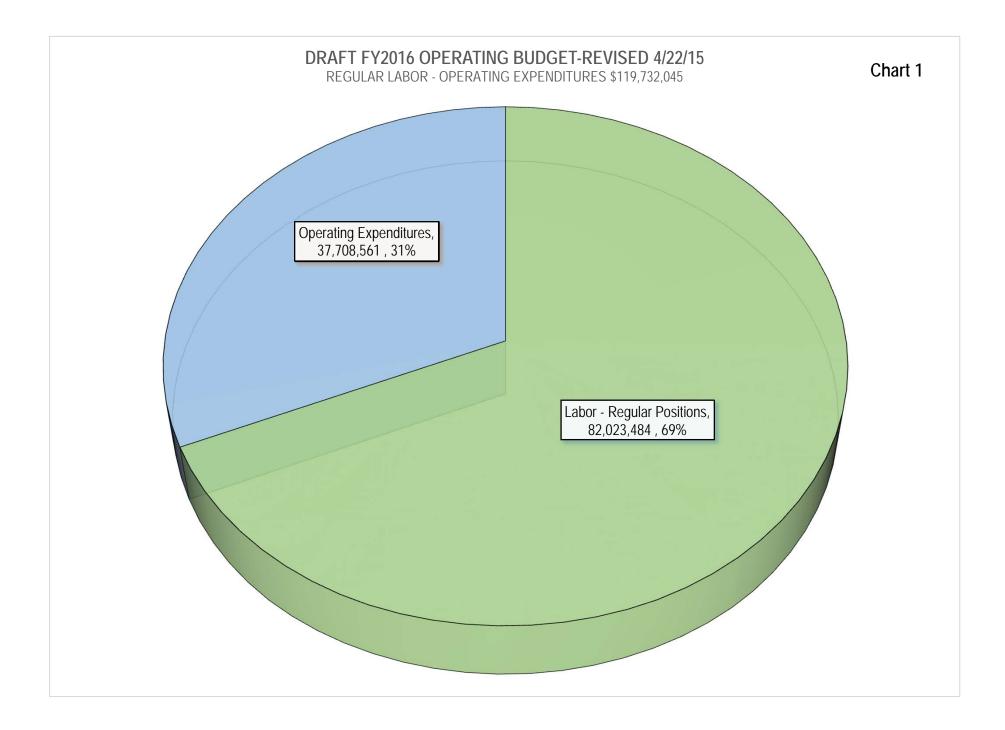
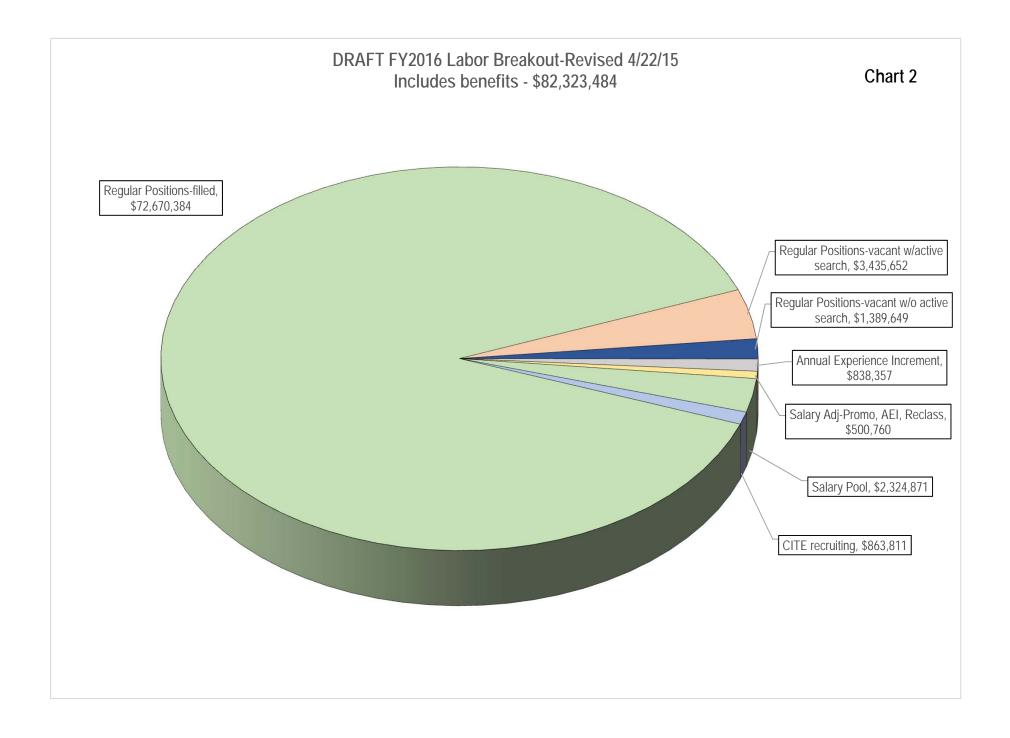
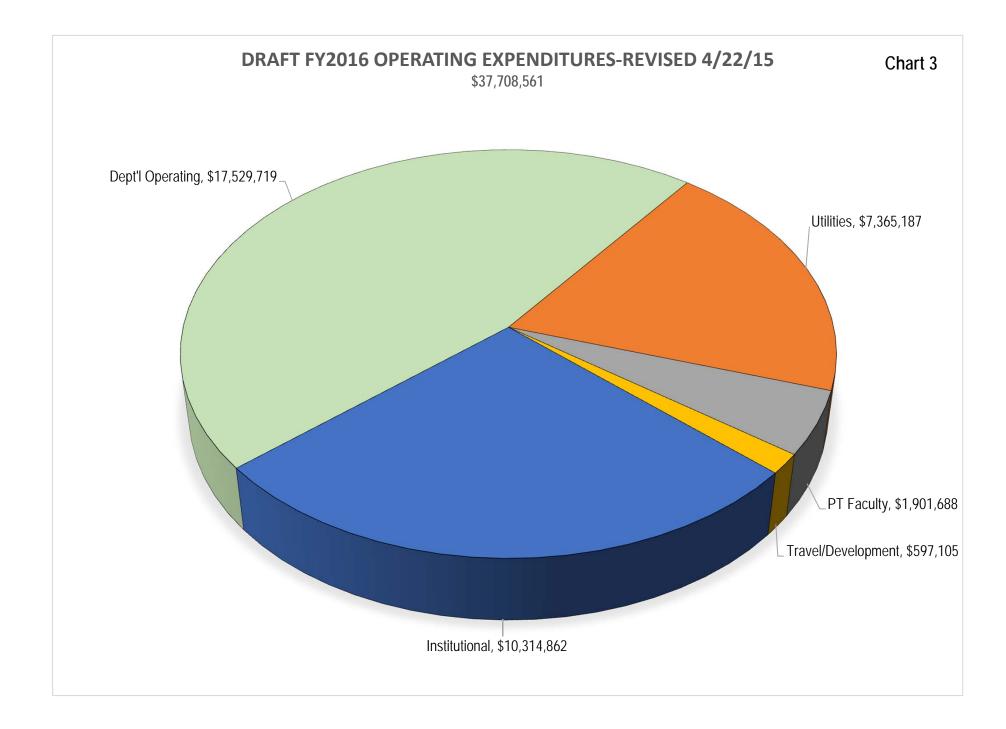
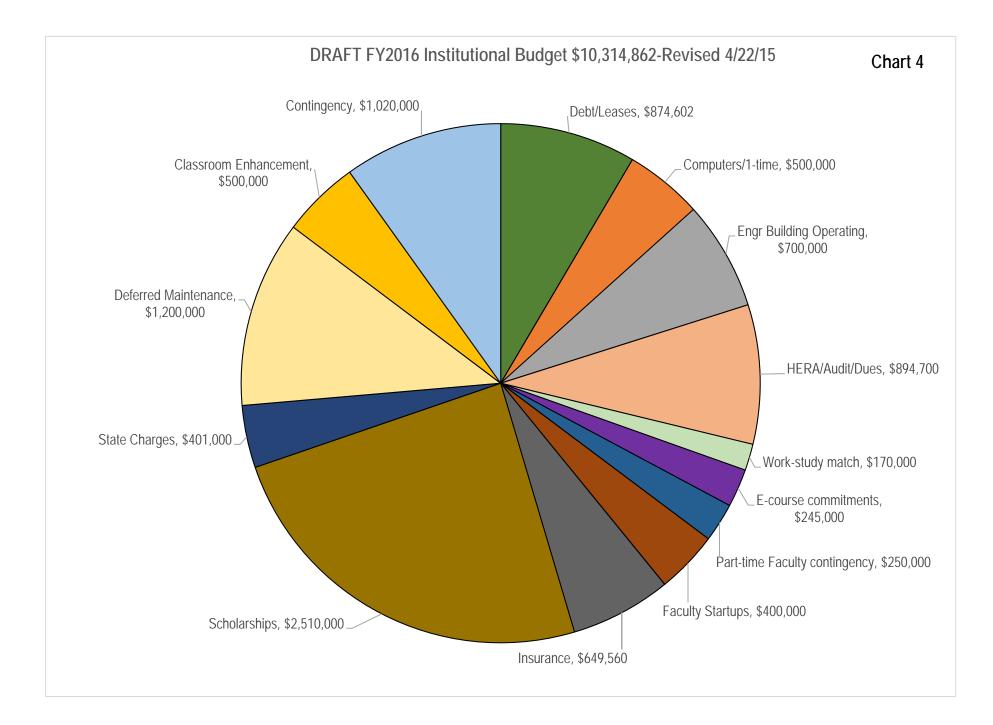
Marshall University (no SOM or MURC) DRAFT FY2016 Core Budget Revised 4-22-15

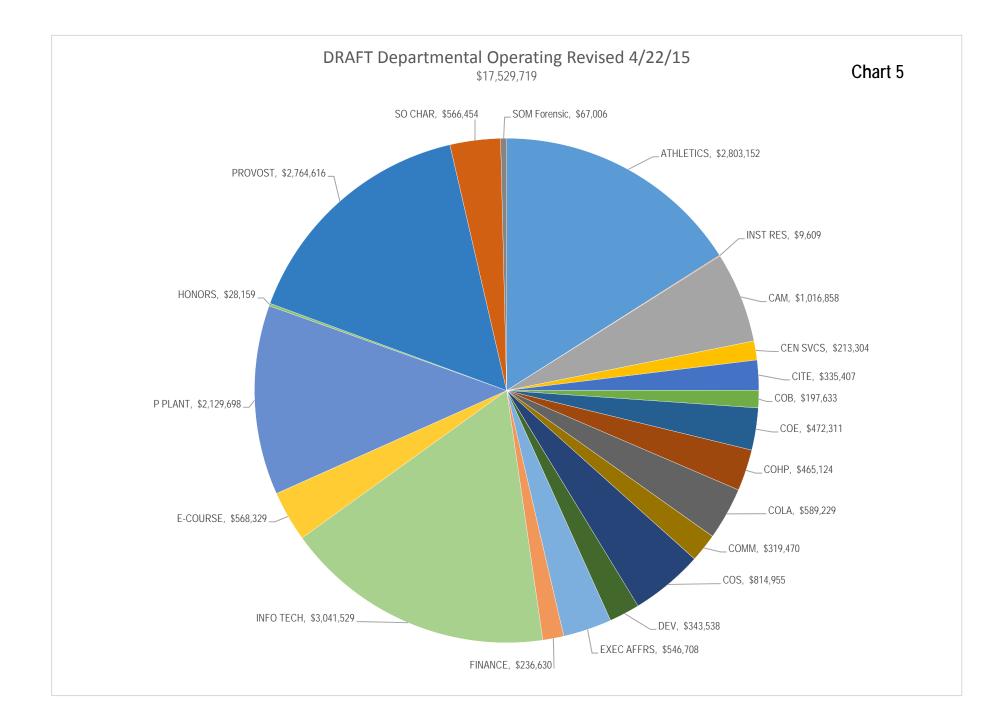
	Proposed FY2016 Core Budget	Adjust #1	Adjust #2	Adjust #3 4-9-15	Adjust #4 4-22-15	Notes	
OURCES	g						
State Appropriations	46,706,119	47,262,017	47,262,017	47,262,017	47,262,017	after Governor's vetoes	
Education & General Fees	47,841,855	47,841,855	54,604,355	55,256,855	55,756,855	Fee simplification & small increase	
Off Campus Fees	640,000	640,000	640,000	-	-	rolled into tuition	
E-Course - Institutional Share			400,000	400,000	400,000	Summer 2015 (FY2016)	
E-Course - Fall & Spring	7,722,000	7,722,000					
Core Program Fees	1,713,750	1,713,750	2,675,250	2,712,750	2,712,750		
Core Course Fees	199,000	109,000	-		-		
Core Lab Fees	1,173,000	1,173,000			-		
E-Delivery Fees	-	-	1,280,000	1,280,000	1,280,000		
Core Other Revenues	1,481,900	1,481,900	1,481,900	1,481,900	1,481,900		
Overhead Cost Recovery	1,654,538	1,654,538	2,149,016	1,944,059	1,944,059	rate change from 7% to 6%	
E&G Contingency	1 1		(1,300,000)	(1,300,000)		Tuition shortfall contingency	
Reserve transfer							
Investment Earnings				1,000,000	1,000,000		
Summer - Institutional Share			1,000,000	1,000,000	1,000,000		
Transfer of INTO Revenue			220,000	220,000	220,000		
Total Sources	109,132,162	109,598,060	110,412,538	111,257,581	111,757,581		
SES Regular Positions-filled	58,684,488	58,220,905	58,116,138	58,048,074	58,048,074		
Regular Positions-vacant w/active search	2,177,498	2,232,352					
Regular Positions-vacant w/o active search			2.232.352	2,536,612	2,744,350		
5	2.271.472		2,232,352	2,536,612	2,744,350		
Annual Experience Increment	2,271,472 772.528	2,426,263	2,426,263	1,389,094	1,110,032		
·	2,271,472 772,528			1,389,094 756,119	1,110,032 748,199	Year 1 of 4 recruiting plan for 20-Faculty 6-Staff	
Engineering recruiting (5 Faculty 2 Staff)	772,528	2,426,263 759,749	2,426,263 759,179	1,389,094 756,119 690,000	1,110,032 748,199 690,000	Year 1 of 4 recruiting plan for 20-Faculty 6-Staff	
Engineering recruiting (5 Faculty 2 Staff) Salary Adj-Promo, AEI, Reclass	772,528	2,426,263 759,749 400,000	2,426,263	1,389,094 756,119	1,110,032 748,199 690,000 400,000	Year 1 of 4 recruiting plan for 20-Faculty 6-Staff	
Engineering recruiting (5 Faculty 2 Staff) Salary Adj-Promo, AEI, Reclass Salary Pool	772,528	2,426,263 759,749	2,426,263 759,179	1,389,094 756,119 690,000	1,110,032 748,199 690,000	Year 1 of 4 recruiting plan for 20-Faculty 6-Staff	
Annual Experience Increment Engineering recruiting (5 Faculty 2 Staff) Salary Adj-Promo, AEI, Reclass Salary Pool Benefits Sub Total Personnel	772,528 400,000 1,894,004	2,426,263 759,749 400,000 1,886,386	2,426,263 759,179 400,000 -	1,389,094 756,119 690,000 400,000 -	1,110,032 748,199 690,000 400,000 1,857,074	Year 1 of 4 recruiting plan for 20-Faculty 6-Staff	
Engineering recruiting (5 Faculty 2 Staff) Salary Adj-Promo, AEI, Reclass Salary Pool Benefits	772,528 400,000 1,894,004 16,574,267	2,426,263 759,749 400,000 1,886,386 16,506,841	2,426,263 759,179 400,000 - 16,005,201	1,389,094 756,119 690,000 400,000 - 15,976,879	1,110,032 748,199 690,000 400,000 1,857,074 16,425,755	Year 1 of 4 recruiting plan for 20-Faculty 6-Staff see charts	
Engineering recruiting (5 Faculty 2 Staff) Salary Adj-Promo, AEI, Reclass Salary Pool Benefits Sub Total Personnel Budget Unit Operation Allocations	772,528 400,000 1,894,004 16,574,267 82,774,257	2,426,263 759,749 400,000 1,886,386 16,506,841 82,432,496	2,426,263 759,179 400,000 - 16,005,201 79,939,133	1,389,094 756,119 690,000 400,000 - 15,976,879 79,796,778	1,110,032 748,199 690,000 400,000 1,857,074 16,425,755 82,023,484	20-Faculty 6-Staff	
Engineering recruiting (5 Faculty 2 Staff) Salary Adj-Promo, AEI, Reclass Salary Pool Benefits Sub Total Personnel	772,528 400,000 1,894,004 16,574,267 82,774,257 41,216,155	2,426,263 759,749 400,000 1,886,386 16,506,841 82,432,496 39,525,493	2,426,263 759,179 400,000 - 16,005,201 79,939,133 37,451,149	1,389,094 756,119 690,000 400,000 - 15,976,879 79,796,778 37,745,561	1,110,032 748,199 690,000 400,000 1,857,074 16,425,755 82,023,484 37,708,561	20-Faculty 6-Staff	











DRAFT FY2016 Core Operating Budget Revised 4-22-15

	Regular Positions includes CFB				Operating Allocations					
Budget Unit	Vacant No Search	Core Filled	Vacant with Search	Unallocated Labor	Travel	PT Faculty	Utilities	Operating	Total	%
College of Business	41,901	6,884,232	175,011	-	72,551	100,845	-	197,633	7,472,173	6.2%
South Charleston	-	941,695	-	-	9,750	306,893	-	566,454	1,824,792	1.5%
Finance	110,996	2,876,516	31,752	-	14,542	-	-	236,630	3,270,436	2.7%
College of Science	233,675	9,460,054	166,704	-	90,000	247,048	-	814,955	11,012,436	9.2%
College of IT & ENGR	42,915	3,139,597	1,232,348	-	34,168	53,215	-	335,407	4,837,650	4.0%
College of Liberal Arts	58,839	10,081,764	101,751	-	138,065	436,323	-	589,229	11,405,971	9.5%
College of Health Prof	156,431	5,044,498	458,531	-	10,896	304,925	-	465,124	6,440,405	5.4%
College of Arts & Media	-	5,024,750	66,271	-	-	162,451	-	1,016,858	6,270,330	5.2%
College of Education	244,949	5,815,588	443,248	-	31,086	289,988	-	472,311	7,297,170	6.1%
Honors College	86,266	159,010	-	-	2,650	-	-	28,159	276,085	0.2%
Athletics	-	-	-	-	-	-	-	2,803,152	2,803,152	2.3%
Physical Plant	121,558	4,766,465	33,687	-	-	-	7,365,187	2,129,698	14,416,595	12.0%
SOM-Forensic Sciense	-	213,558	-	-	-	-	-	67,006	280,564	0.2%
Central Services	-	1,175,159	-	-	48,250	-	-	213,304	1,436,713	1.2%
Executive Affairs	-	2,845,519	711,935	-	21,700	-	-	546,708	4,125,862	3.4%
Provost Admin	35,679	6,238,285	366,036	-	58,900	-	-	2,764,616	9,463,516	7.9%
Information Technology	62,845	6,448,495	469,451	-	53,297	-	-	3,041,529	10,075,617	8.4%
Communications	193,594	453,169	-	-	4,750	-	-	319,470	970,983	0.8%
Institutional Research	-	273,757	-	-	1,500	-	-	9,609	284,866	0.2%
Development	-	564,778	-	-	5,000	-	-	343,538	913,316	0.8%
E-Course	-	207,008	42,739	-	-	-	-	568,329	818,076	0.7%
Institutional	-	-	-	3,720,475	-	250,000	-	10,064,862	14,035,337	11.7%
Total	1,389,648	72,613,897	4,299,464	3,720,475	597,105	2,151,688	7,365,187	27,594,581	119,732,045	100.0%

