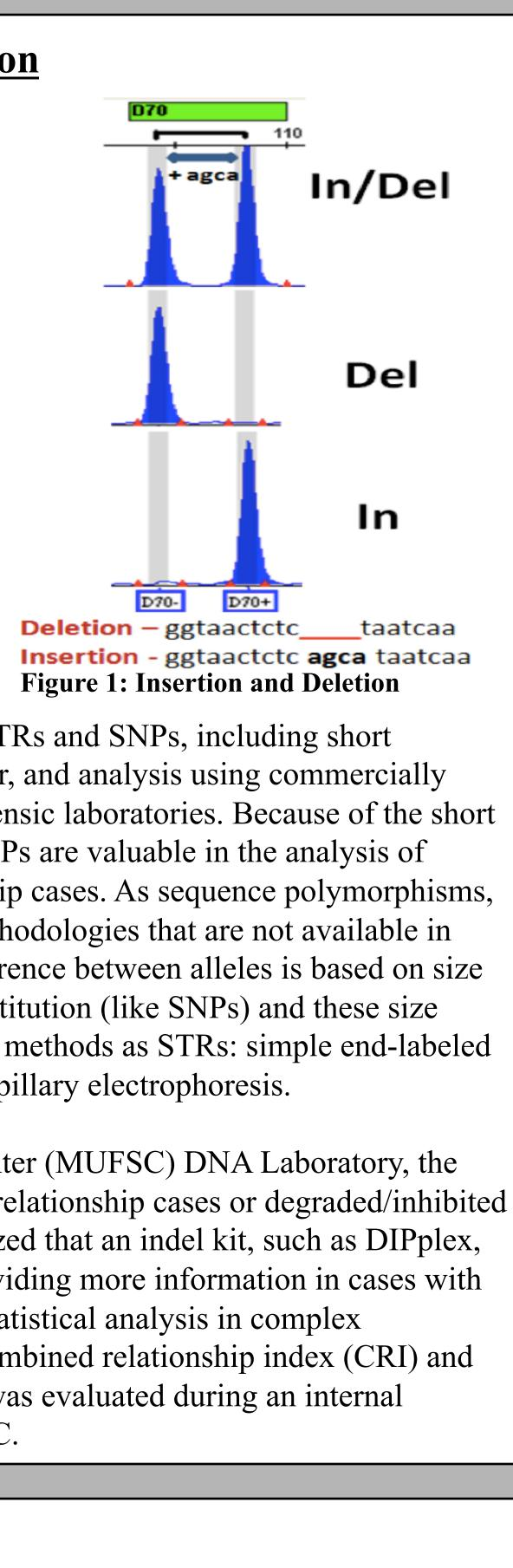


Abstract

The Qiagen[®] Investigator[®] DIPplex kit is an amplification kit that targets thirty insertion-deletion polymorphisms (indels). Indels are ideal for the analysis of degraded samples and can be analyzed with the technology already present in most forensic DNA laboratories. The number of indels in the DIPplex kit and their low mutation rates make them suitable for relationship testing. An internal validation of the DIPplex kit was completed at the Marshall University Forensic Science Center (MUFSC) DNA Laboratory. At the MUFSC, the parentage section performs testing in body identification and questioned relationship cases. This study hypothesized that the use of an indel kit as a supplement to forensic STR profiling would provide additional information for degraded/inhibited samples and enhanced statistical significance in cases involving complex relationships. As hypothesized, the use of the DIPplex kit as a supplement to STR testing can provide more information in cases with degraded/inhibited samples and may improve the statistics of complex relationship cases.

Introduction

Short tandem repeat (STR) typing of DNA is considered the method of choice for human identification in the forensic field, but analysis of single nucleotide polymorphisms (SNPs) and insertiondeletion polymorphisms (indels) are options as well. The Qiagen[®] Investigator[®] DIPplex Kit allows for multiplex amplification of thirty biallelic autosomal indels plus amelogenin. Indels are biallelic DNA length polymorphisms characterized by the presence (insertion) or absence (deletion) of a certain DNA sequence made up of one or more nucleotides (Figure 1).



Indels combine the desirable characteristics of STRs and SNPs, including short amplicon sizes, low mutation rates, lack of stutter, and analysis using commercially available kits on instruments present in most forensic laboratories. Because of the short amplicons and low mutation rates, indels and SNPs are valuable in the analysis of highly degraded samples and complex relationship cases. As sequence polymorphisms, SNPs must be typed by complex sequencing methodologies that are not available in some forensic laboratories. With indels, the difference between alleles is based on size (like STRs) rather than detecting nucleotide substitution (like SNPs) and these size differences are readily resolvable using the same methods as STRs: simple end-labeled polymerase chain reaction (PCR) primers and capillary electrophoresis.

At the Marshall University Forensic Science Center (MUFSC) DNA Laboratory, the parentage section routinely encounters complex relationship cases or degraded/inhibited bone in body identification cases. It is hypothesized that an indel kit, such as DIPplex, can serve as a supplement to STR testing by providing more information in cases with degraded/inhibited samples and improving the statistical analysis in complex relationship cases. These statistics include the combined relationship index (CRI) and probability of paternity (POP). This hypothesis was evaluated during an internal validation study of the DIPplex kit at the MUFSC.

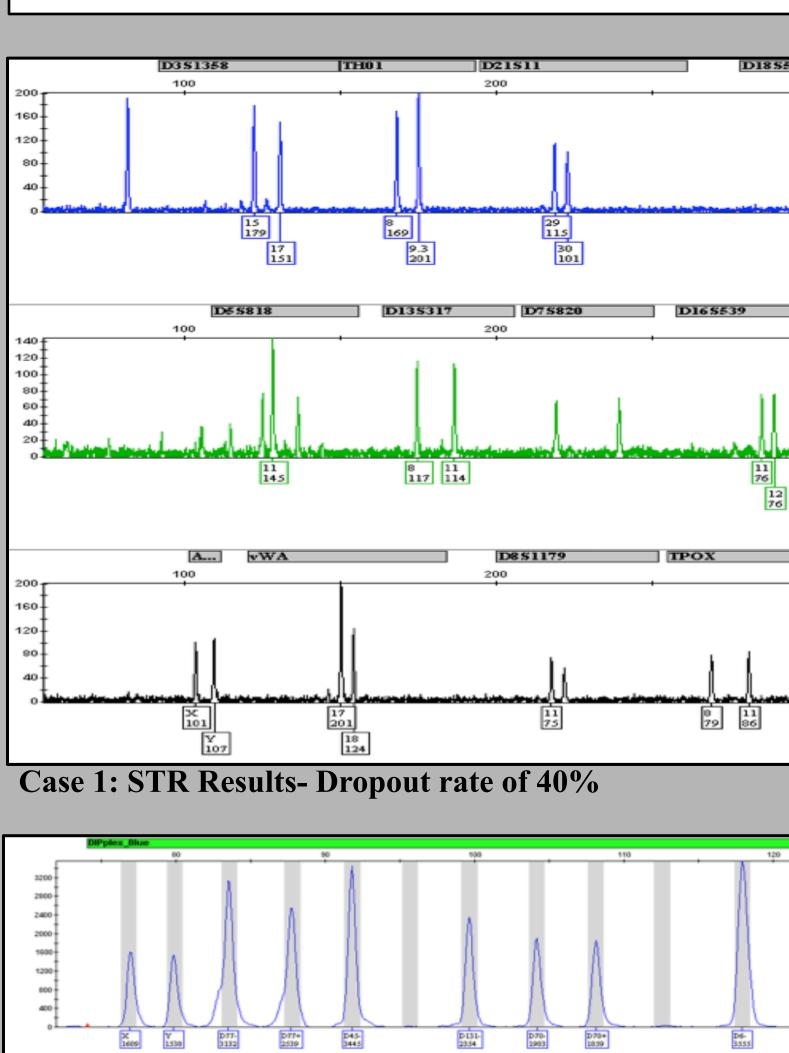
Cases

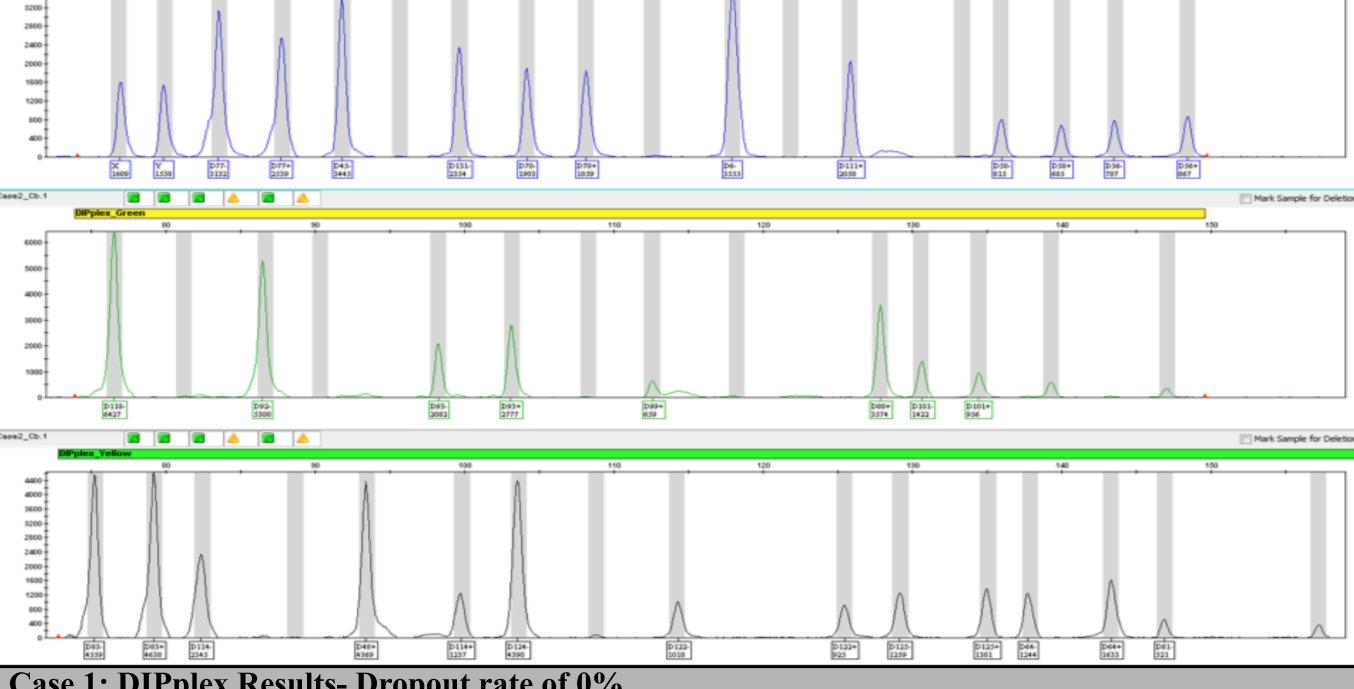
- <u>Case 1</u>: Degraded/inhibited bone from missing person case
- <u>Case 2</u>: Paternity analysis with multiple alleged fathers (AF) related to each other and the victim
- Case 3: Half sibship analysis
- <u>Case 4</u>: Product of conception (POC) with no identifiable parts that resulted in an STR mixture

Qiagen[®] Investigator[®] DIPplex Kit: Validation and Use With Parentage Section Cases Involving Degraded/Inhibited Samples or Complex Relationships

Hannah O. Kennedy*, B.S.; Season E. Seferyn, M.S.F.S.; Jason M. Chute, M.S.F.S.; and Pamela J. Staton, Ph.D. Marshall University Forensic Science Center, 1401 Forensic Science Drive, Huntington, WV 25701

- Quantitation
- - Applied Biosystems[®] 7500 Real-Time PCR System • Qiagen[®] Investigator[®] Quantiplex HYres Kit
- <u>Amplification</u> • Applied Biosystems[®] GeneAmp[®] PCR System 9700 Thermal Cycler
 - Qiagen[®] Investigator[®] DIPplex Kit
- **Capillary Electrophoresis**
 - Applied Biosystems[®] 3130*xl* Genetic Analyzer
 - Applied Biosystems[®] 3500 Genetic Analyzer
- <u>Analysis</u>
 - Applied Biosystems[®] GeneMapper[®] ID Version 3.2.1 • Applied Biosystems[®] GeneMapper[®] ID-X Version 1.4





Case 1: DIPplex Results- Dropout rate of 0%

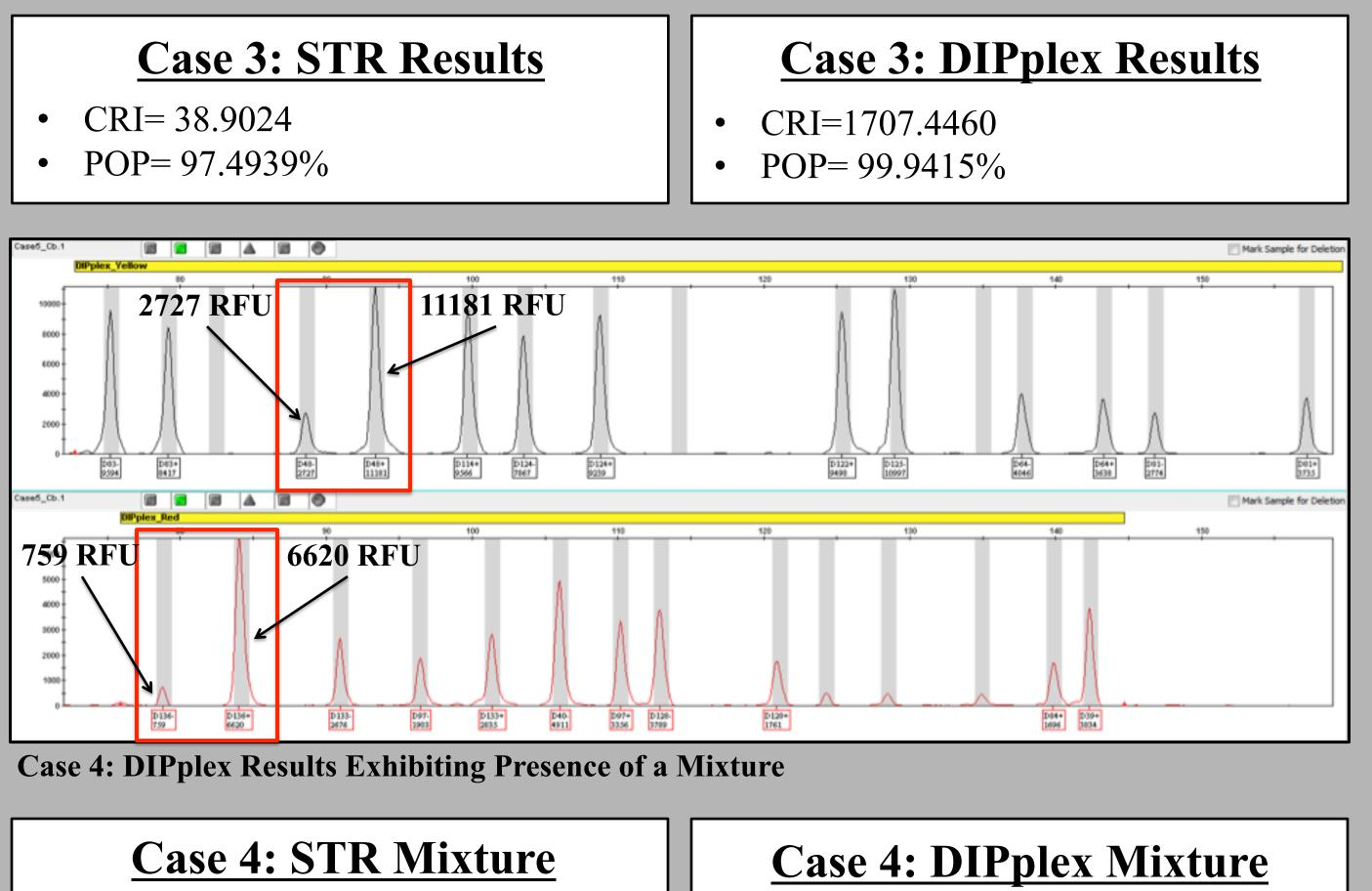
Case 2: STR Results	
•AF1- Victim's brother	•AF1-
 No inconsistencies 	
○ CRI= 5,948,000	
• POP=99.9999%	
•AF2- Victim's father	•AF2-
 2 inconsistencies 	
• CRI= 0.1107	•AF3-
○ POP=9.9702%	
•AF3- Victim's brother	
 4 inconsistencies 	

Materials & Methods

1	Penta_E	
300		
	400	•
	Marine and a second	
	CSFIPO Penta_D	
300	400	
لدأست	فالمشتاذ والمتحد والمتحاد والمحافظ ومتحافظ ومتحاص والمتحاص والمحاص والمحاص والمحاص والمحاص	والا تحصي والمراجع
	P11	
	GA	
300		
	400	1
	400	1
	400	
	400	•
	400	•
		•
	400	•
n, tikde inte		
te di deine.		
te dikatrise		
		•

Case 2: DIPplex Results

- Victim's brother
- No inconsistencies
- RI=2368.1091
- \circ POP=99.9578%
- 2- Victim's father
- 2 inconsistencies 8- Victim's brother
- 3 inconsistencies



Ratios


- Average= 3.04:1
- Range= 1.75:1 to 4.81:1

Discussion and Conclusions

Whether the DIPplex kit is used as an alternative or a supplement to STR testing, it provides an additional method of DNA analysis for forensic laboratories. Analysis of a degraded/inhibited sample using DIPplex yielded a more robust profile compared to the STR profile. Complex relationship cases analyzed using this kit resulted in improved statistics for the cases. This kit was able to identify when a sample contains a mixture of DNA. In the future, additional degraded/inhibited samples and complex relationship cases should be analyzed using DIPplex in order to enhance the understanding of the advantages and disadvantages of the kits implementation.

- Sci. Int. Genet. Supplement Series 2011;3:351-352.
- analysis. Int J Legal Med 2012;126:491-496.
- Forensic Sci. Int. Genet. Supplement Series 2009;2:510-512.
- ISHI2011 Fondevila.pdf
- for human identification. Int J Legal Med 2012;126:533-540.
- insertion/deletion polymorphisms. Electrophoresis 2009;30:3682-3690.
- Qiagen[®]. Investigator[®] DIPplex Handbook. 2013.
- Academy of Forensic Science 2011 Conference, Chicago, IL. February 22, 2011. Workshop.

The author thanks the Marshall University Forensic Science Center, Season Seferyn, Jason Chute, Dr. Pamela Staton, Joshua Stewart, and Laura Kuyper. This project was supported by Award No. 2009-IJ-CX-K111 and by Award No. 2010-IJ-CX-K015 awarded by the National Institute of Justice, Office of Justice Programs, U.S. Department of Justice. The opinions, findings, and conclusions or recommendations expressed in this publication/program/exhibition are those of the author(s) and do not necessarily reflect the views of the Department of Justice.



Ratios

Average= 4.97:1

Range= 1.93:1 to 11.73:1

References

• Carvalho A, Caine L, Carvalho R, and Pinheiro MF. Application of indels (investigator DIPplex) in mixture samples. Forensic

• Costa Francez PA, Rodrigues EMR, Velasco AM, and Santos SEB. Insertion-deletion polymorphisms- utilization on forensic

• Edelmann J, Hering S, Augustin C, and Szibor R. Indel Polymorphisms- An additional set of markers on the X-chromosome.

• Fondevila M, Pereira R, Gusmao L, Phillips C, Lareu MV, Carracedo A, Butler JM, and Vallone PM. Forensic performance of insertion-deletion marker systems. Forensic Sci. Int. Genet. Supplement Series 2011;3:443-444.

• Fondevila M, Santos C, Phillips C, Carracedo A, Butler JM, Lareu MV, and Vallone PM. "An Assessment of Linkage Between Forensic Markers: Core STRs, Mini-STRs, and Indels." National Institute of Standards and Technology (NIST) Chemical Science and Technology Laboratory (CSTL). 2011. NIST. 7 July 2014 http://www.cstl.nist.gov/strbase/pub_pres/

• Friis SL, Borsting C, Rockenbauer E, Poulsen L, Freslund SF, Tomas C, and Morling N. Typing of 30 insertion/deletions in Danes using the first commercial indel kit- Mentype[®] DIPplex. Forensic Sci. Int. Genet. 2012;6:72-74. • LaRue BL, Ge J, King JL, and Budowle B. A validation study of the Qiagen Investigator DIPplex[®] kit; an INDEL-based assay

• Pereira R, Phillips C, Alves C, Amorim A, Carracedo A, and Gusmao L. A new multiplex for human identification using

• Scientific Working Group on DNA Analysis Methods. Validation Guidelines for DNA Analysis Methods. December 2012. • Sgueglia JB. Developing Thresholds, Protocols and Validation Studies Using the New SWGDAM Guidelines. American • Smith, RN. Accurate Size Comparison of Short Tandem Repeat Alleles Amplified by PCR. Biotechniques 1995;18:122-128.

Acknowledgements